



170-2296

Noise Contours and Impacted Receivers

Proposed Station Site

Moderate Noise Impact

Amtrak Station

* At Grade Crossing

Severe Noise Impact

Note - Horn noise as well as wayside train noise contours are

depicted

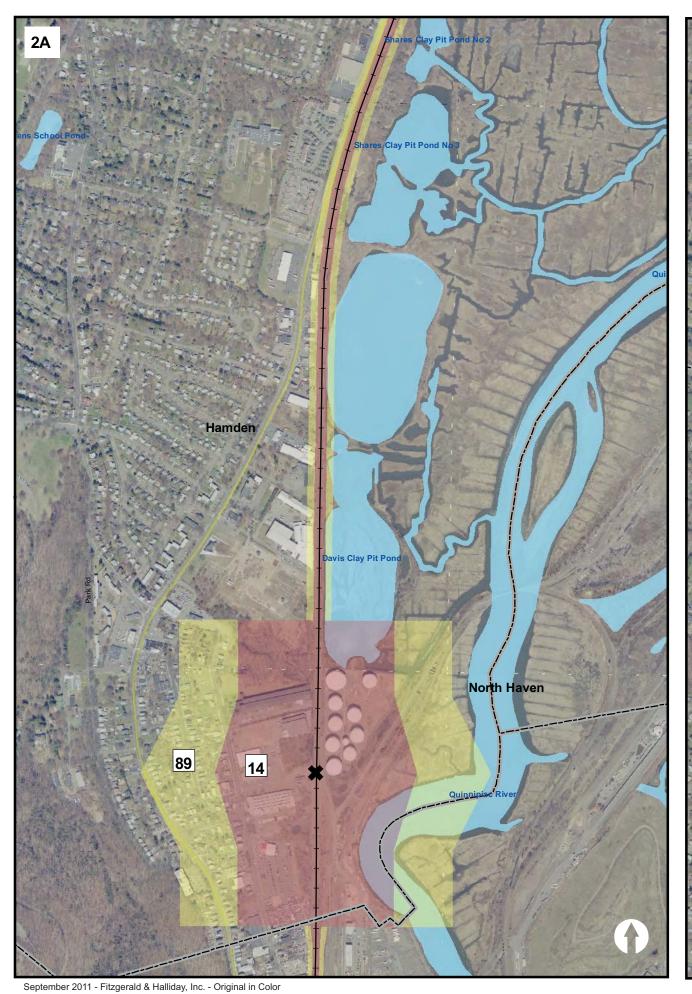
Number of Receivers
Impacted by Horn Noise

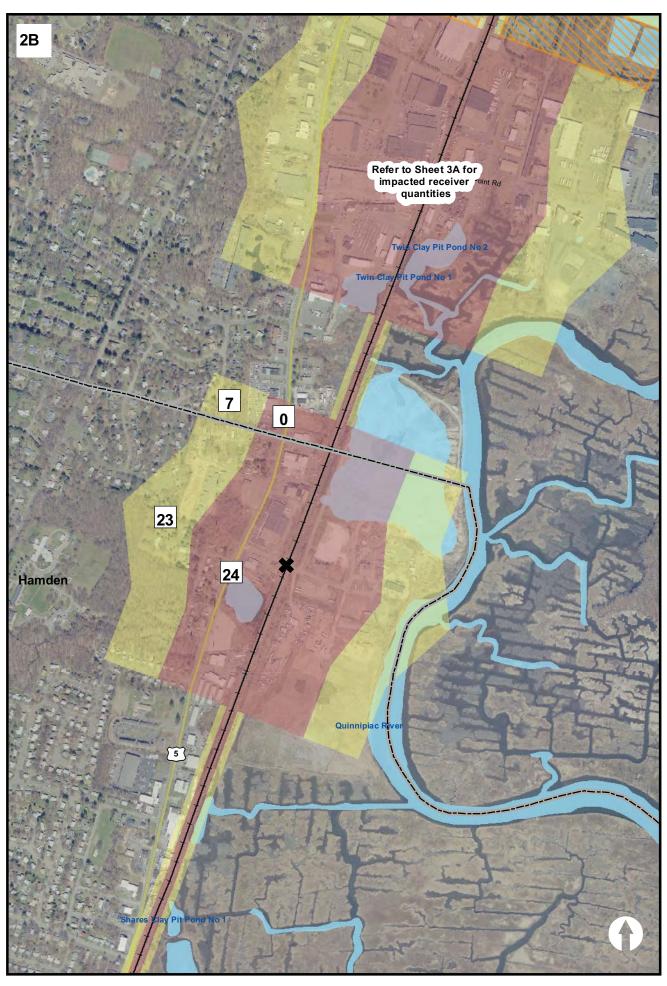
Noise Impact Area

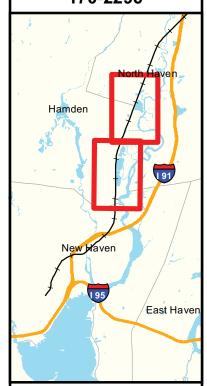
Note - Refer to table for moderate and severe wayside noise receiver

DRAFT GRAPHIC SEPTEMBER 1, 20110 250 500 750 1,000

East Haven







Noise Contours and Impacted Receivers

- Amtrak Station
- Proposed Station Site
- * At Grade Crossing
- Moderate Noise Impact
- Severe Noise Impact
- Number of Receivers
 Impacted by Horn Noise
- Potential Noise Impact Area
- ---- Municipal Boundary

Note - Horn noise as well as wayside train noise contours are depicted

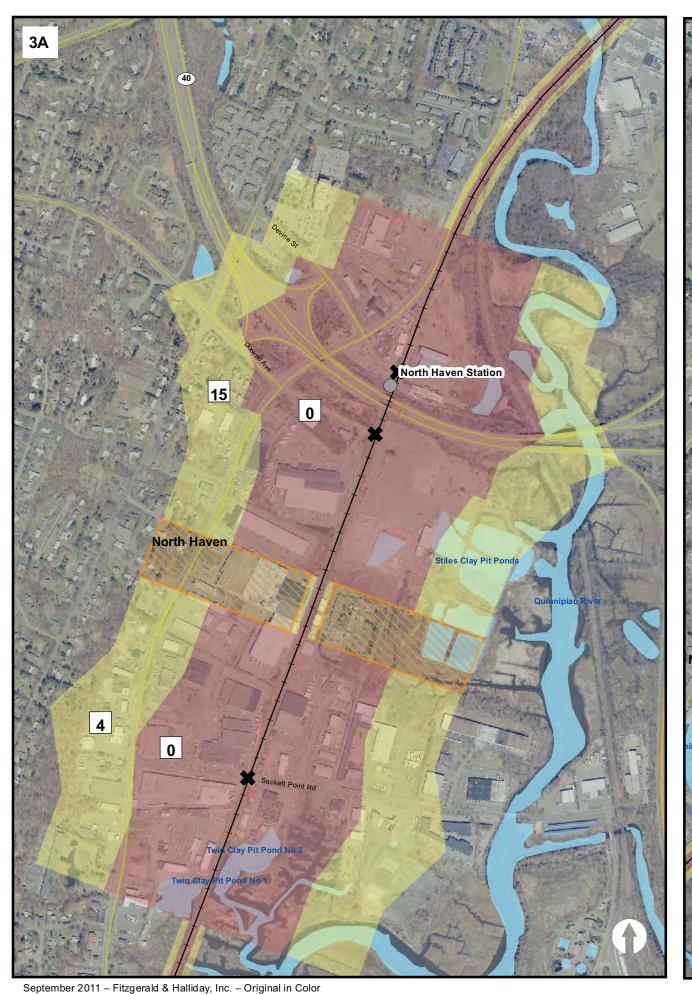
Note - Refer to table for moderate and severe wayside noise receiver quantities

DRAFT GRAPHIC SEPTEMBER 1, 2011

0 250 500 750 1,000 Fee











Noise Contours and Impacted Receivers

- Amtrak Station
- Proposed Station Site
- * At Grade Crossing
- Moderate Noise Impact
- Severe Noise Impact
- Number of Receivers
 Impacted by Horn Noise
- Noise Impact Area
- ---- Municipal Boundary

Note – Horn noise as well as wayside train noise contours are depicted

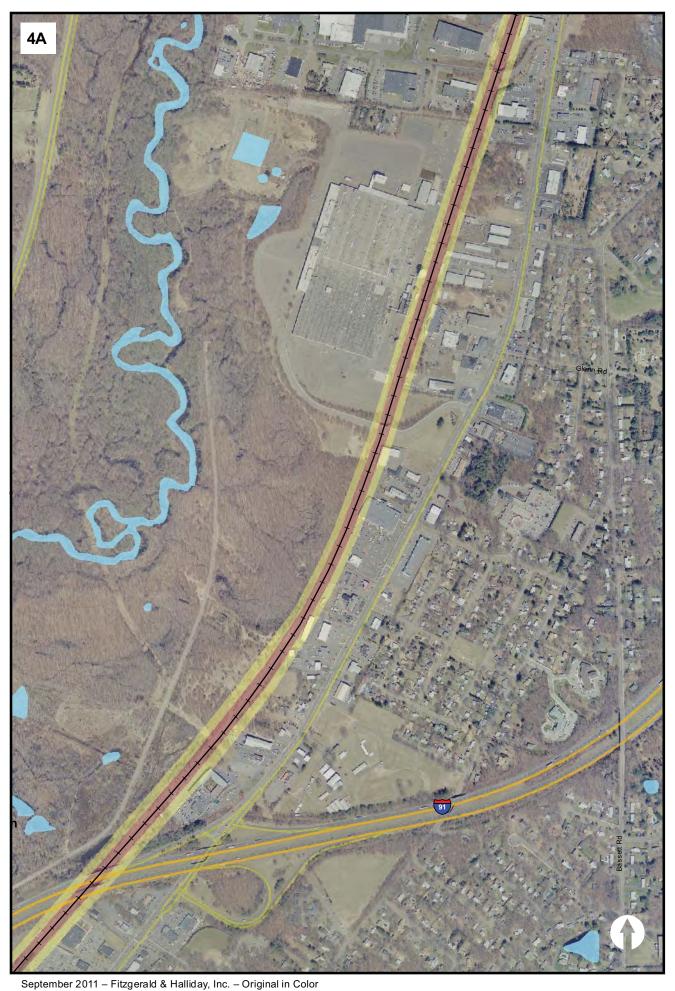
Note – Refer to table for moderate and severe wayside noise receiver quantities

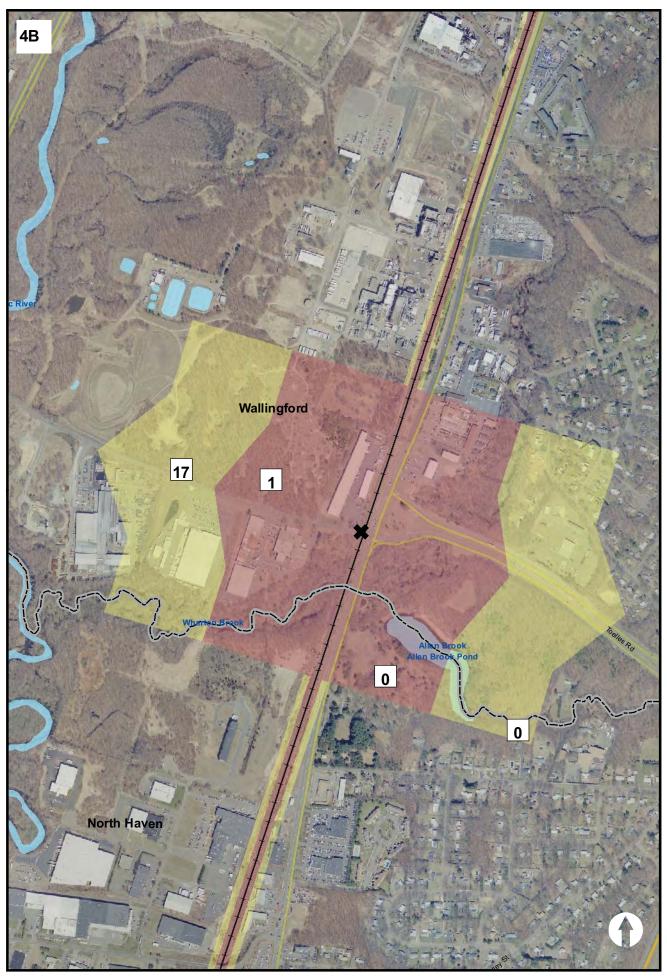
DRAFT GRAPHIC SEPTEMBER 1, 2011

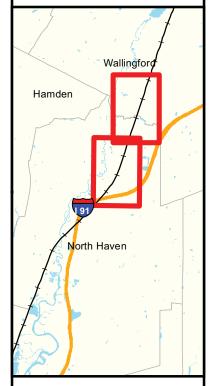
0 250 500 750 1,000 Fee











Noise Contours and Impacted Receivers

- Amtrak Station
- Proposed Station Site
- * At Grade Crossing
- Moderate Noise Impact
- Severe Noise Impact
- Number of Receivers
 Impacted by Horn Noise
- Potential Noise Impact Area
- ---- Municipal Boundary

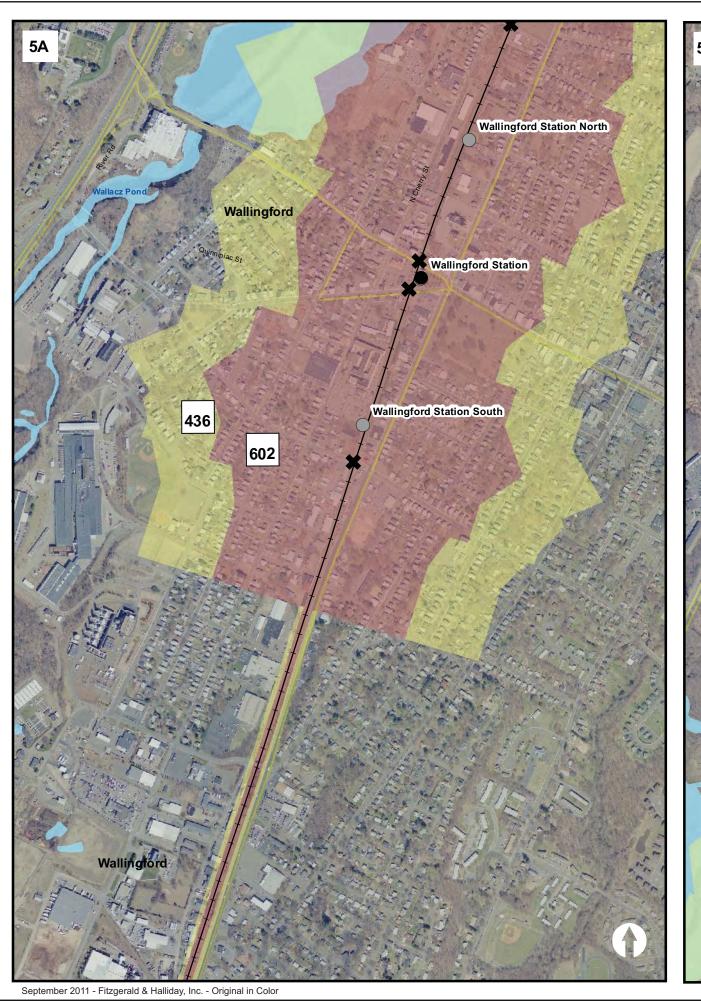
Note – Horn noise as well as wayside train noise contours are depicted

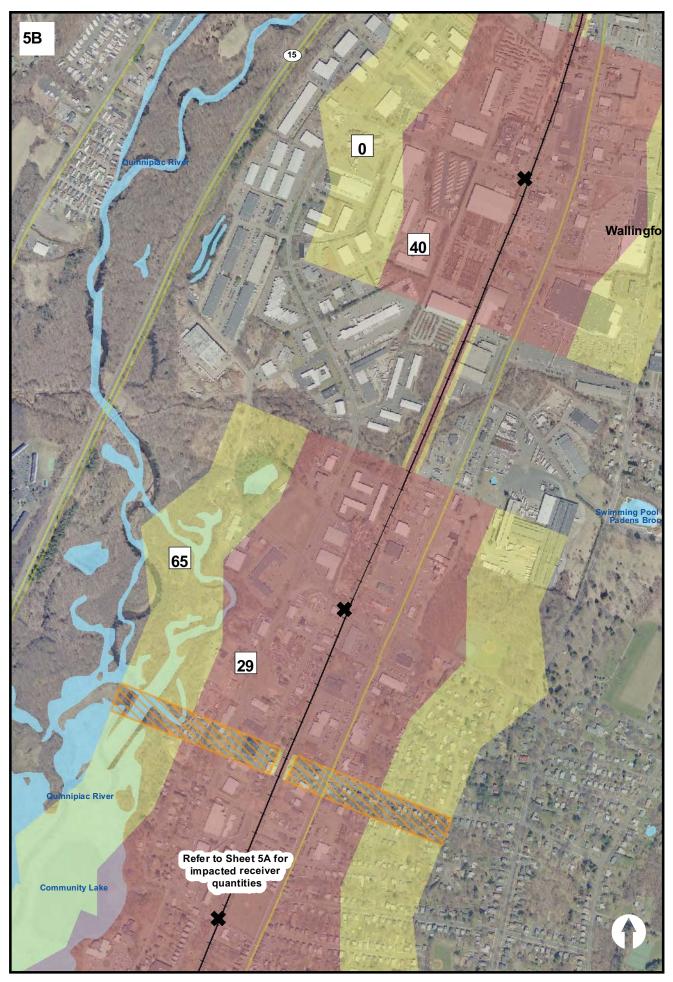
Note – Refer to table for moderate and severe wayside noise receiver quantities

DRAFT GRAPHIC SEPTEMBER 1, 2011











Noise Contours and Impacted Receivers

- Amtrak Station
- Proposed Station Site
- * At Grade Crossing
- Moderate Noise Impact
- Severe Noise Impact
- Number of Receivers
 Impacted by Horn Noise
- Potential Noise Impact Area
- ---- Municipal Boundary

Note - Horn noise as well as wayside train noise contours are depicted

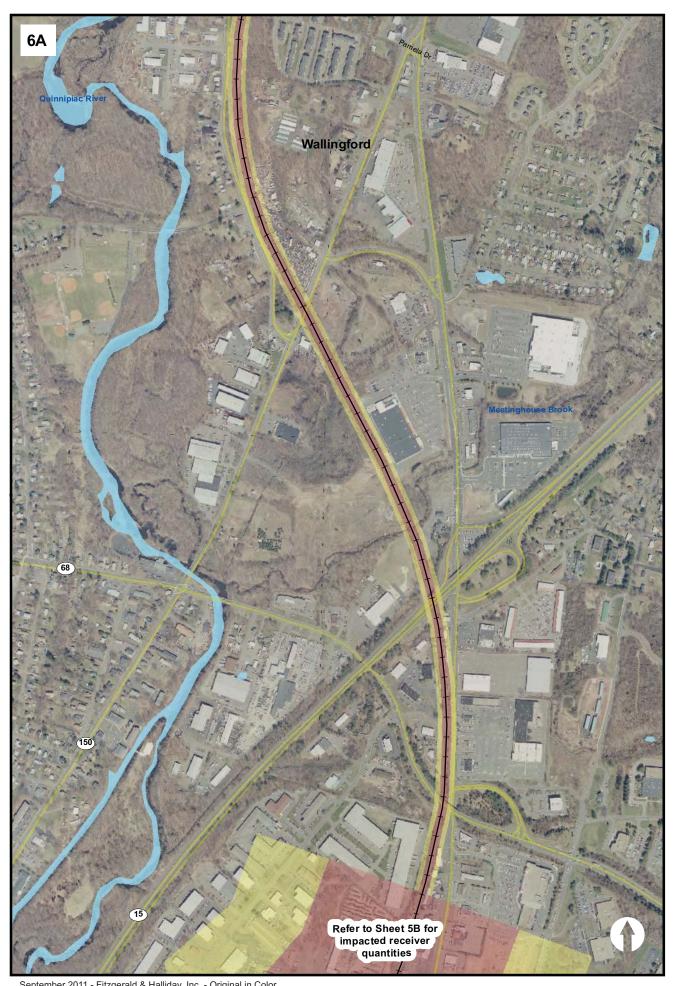
Note - Refer to table for moderate and severe wayside noise receiver quantities

DRAFT GRAPHIC SEPTEMBER 1, 2011

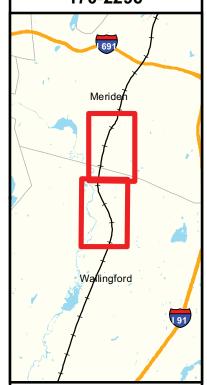
0 250 500 750 1,000 Fee











Noise Contours and Impacted Receivers

- Amtrak Station
- Proposed Station Site
- * At Grade Crossing
- Moderate Noise Impact
- Severe Noise Impact
- Number of Receivers
 Impacted by Horn Noise
- Notential Noise Impact Area

---- Municipal Boundary

Note - Horn noise as well as wayside train noise contours are depicted

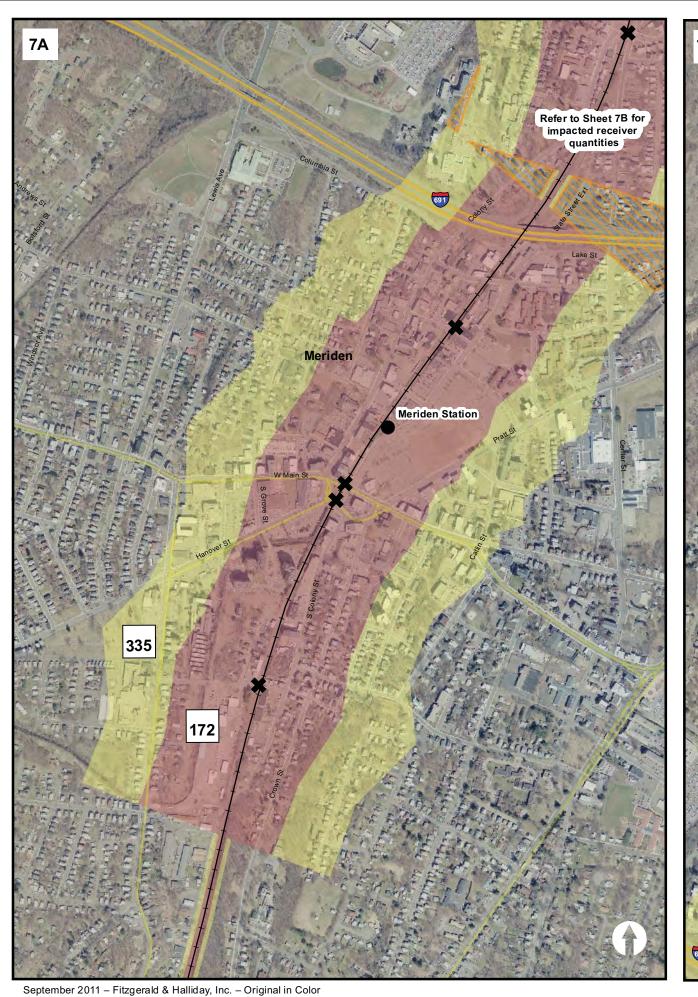
Note - Refer to table for moderate and severe wayside noise receiver quantities

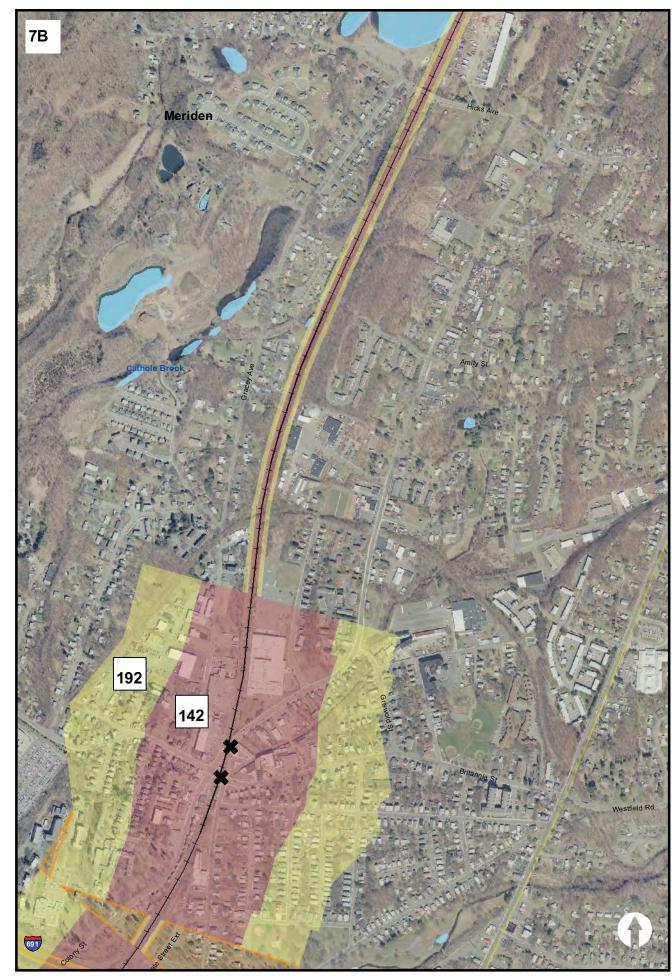
DRAFT GRAPHIC **SEPTEMBER 1, 2011**





September 2011 - Fitzgerald & Halliday, Inc. - Original in Color







Noise Contours and Impacted Receivers

- Amtrak Station
- Proposed Station Site
- * At Grade Crossing
- Moderate Noise Impact
- Severe Noise Impact
- Number of Receivers
 Impacted by Horn Noise
- Noise Impact Area
- ---- Municipal Boundary

Note - Horn noise as well as wayside train noise contours are depicted

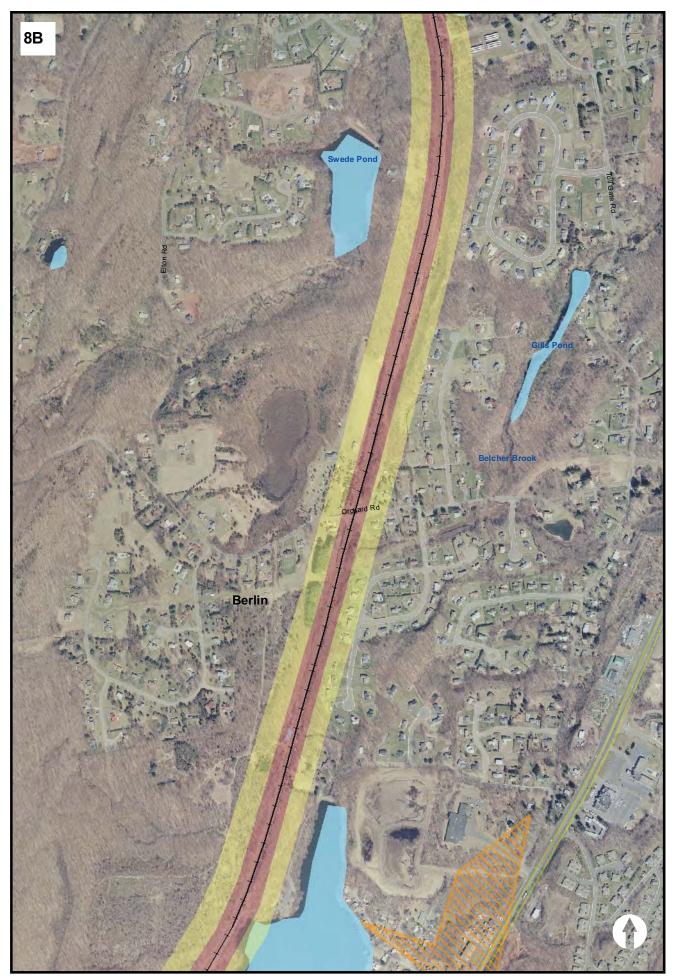
Note – Refer to table for moderate and severe wayside noise receiver quantities

DRAFT GRAPHIC SEPTEMBER 1, 2011











Noise Contours and Impacted Receivers

- Amtrak Station
- Proposed Station Site
- * At Grade Crossing
- Moderate Noise Impact
- Severe Noise Impact
- Number of Receivers
 Impacted by Horn Noise
- Potential Noise Impact Area
- ---- Municipal Boundary

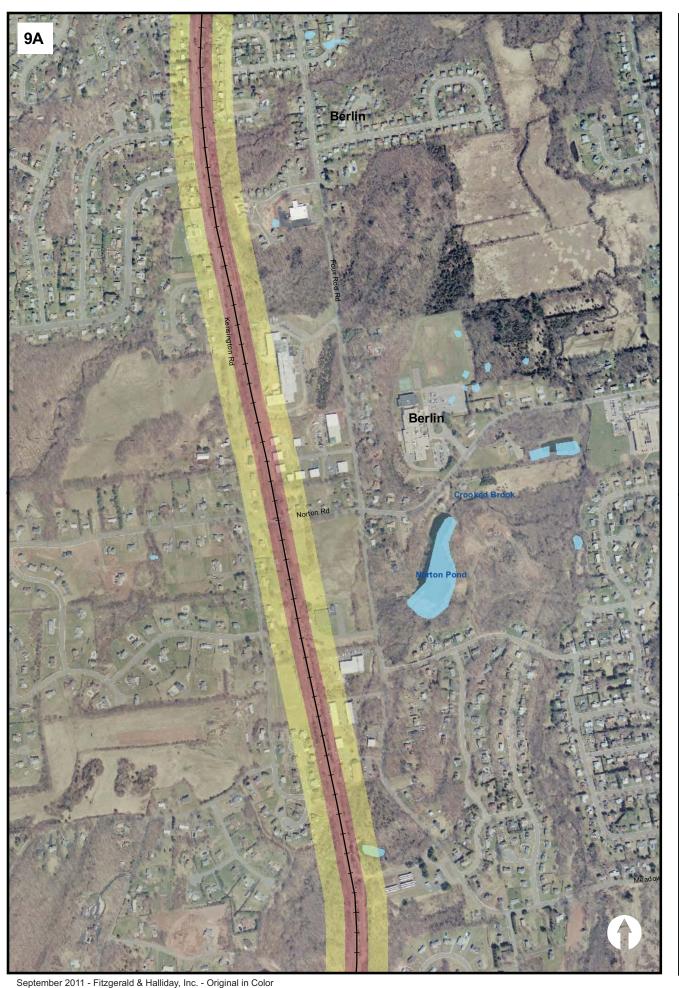
Note – Horn noise as well as wayside train noise contours are depicted

Note – Refer to table for moderate and severe wayside noise receiver quantities

DRAFT GRAPHIC SEPTEMBER 1, 2011









New Haven - Hartford

Springfield Line
State Project No.

170-2296

Noise Contours and

Impacted Receivers

Proposed Station Site

Moderate Noise Impact

Amtrak Station

* At Grade Crossing

Severe Noise Impact

---- Municipal Boundary

Note - Horn noise as well as wayside train noise contours are depicted

Note - Refer to table for moderate and severe wayside noise receiver quantities

DRAFT GRAPHIC SEPTEMBER 1, 2011

> 250 500 750 1,000 Feet

Number of Receivers
Impacted by Horn Noise

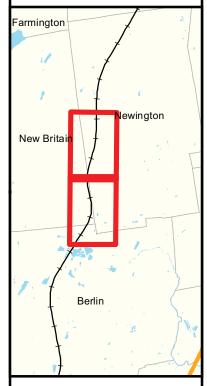
Noise Impact Area

New Britain

Newington







Noise Contours and Impacted Receivers

- Amtrak Station
- Proposed Station Site
- * At Grade Crossing
- Moderate Noise Impact
- Severe Noise Impact
- Number of Receivers
 Impacted by Horn Noise
- Noise Impact Area
- ---- Municipal Boundary

Note - Horn noise as well as wayside train noise contours are depicted

Note - Refer to table for moderate and severe wayside noise receiver quantities

DRAFT GRAPHIC **SEPTEMBER 1, 2011**





September 2011 - Fitzgerald & Halliday, Inc. - Original in Color







Noise Contours and Impacted Receivers

- Amtrak Station
- Proposed Station Site
- * At Grade Crossing
- Moderate Noise Impact
- Severe Noise Impact

Number of Receivers
Impacted by Horn Noise

Potential Noise Impact Area

---- Municipal Boundary

Note - Horn noise as well as wayside train noise contours are depicted

Note - Refer to table for moderate and severe wayside noise receiver quantities

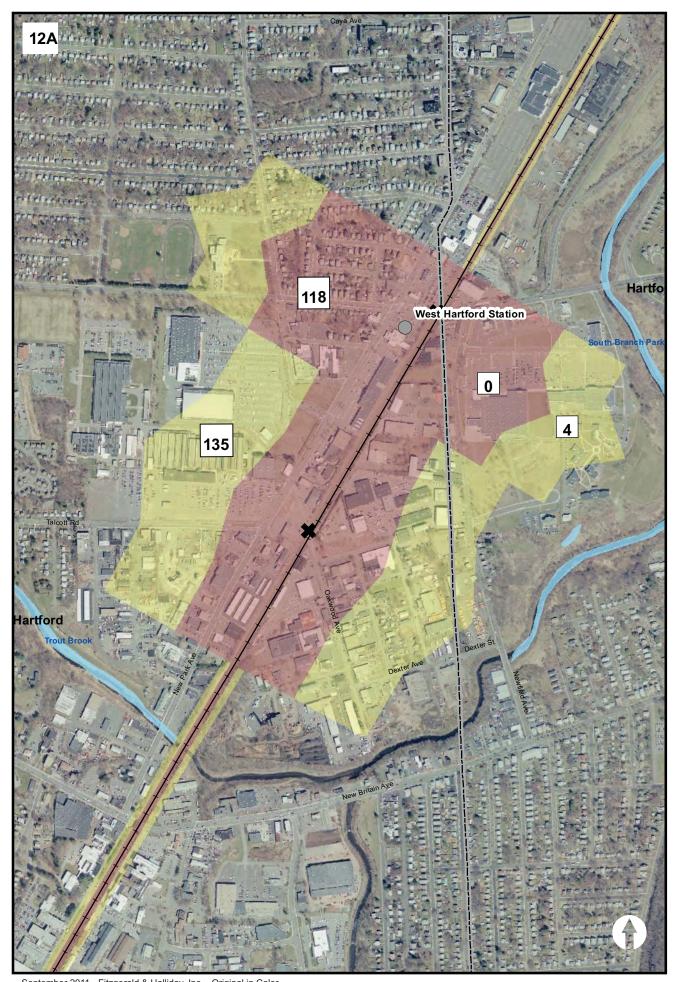
DRAFT GRAPHIC SEPTEMBER 1, 2011

0 250 500 750 1,000 Fee





September 2011 - Fitzgerald & Halliday, Inc. - Original in Color







Noise Contours and Impacted Receivers

- Amtrak Station
- Proposed Station Site
- * At Grade Crossing
- Moderate Noise Impact
- Severe Noise Impact
- Number of Receivers
 Impacted by Horn Noise
- Noise Impact Area
- --- Municipal Boundary

Note - Horn noise as well as wayside train noise contours are depicted

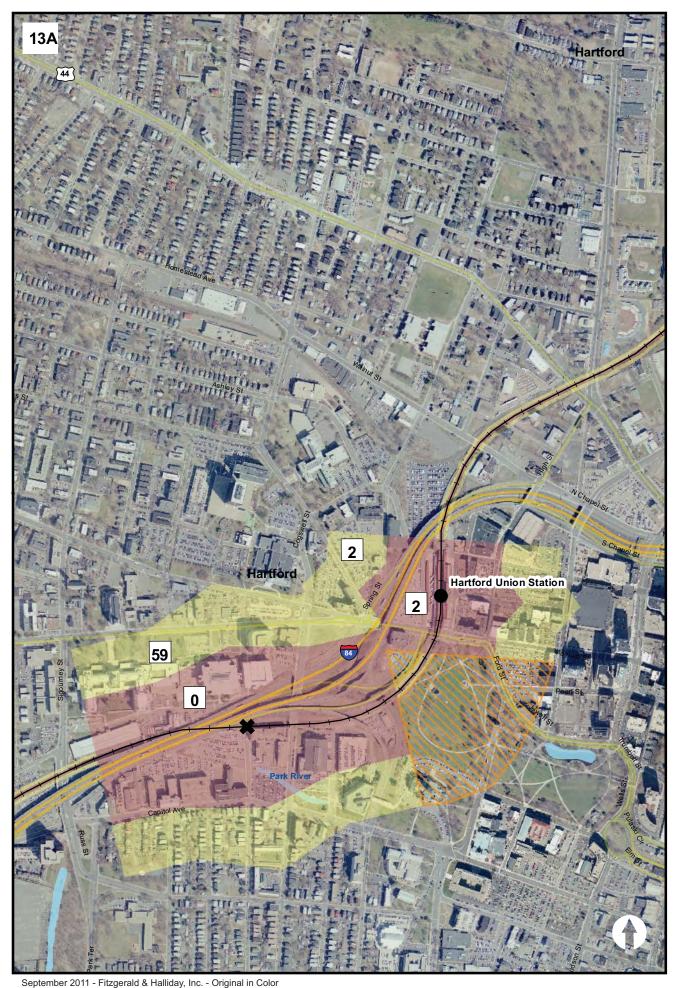
Note - Refer to table for moderate and severe wayside noise receiver

DRAFT GRAPHIC **SEPTEMBER 1, 2011**





September 2011 - Fitzgerald & Halliday, Inc. - Original in Color





New Haven - Hartford

Springfield Line State Project No. 170-2296

191

Noise Contours and Impacted Receivers

Proposed Station Site

Moderate Noise Impact

Number of Receivers
Impacted by Horn Noise
Potential Noise Impact Area

Amtrak Station

* At Grade Crossing

Severe Noise Impact

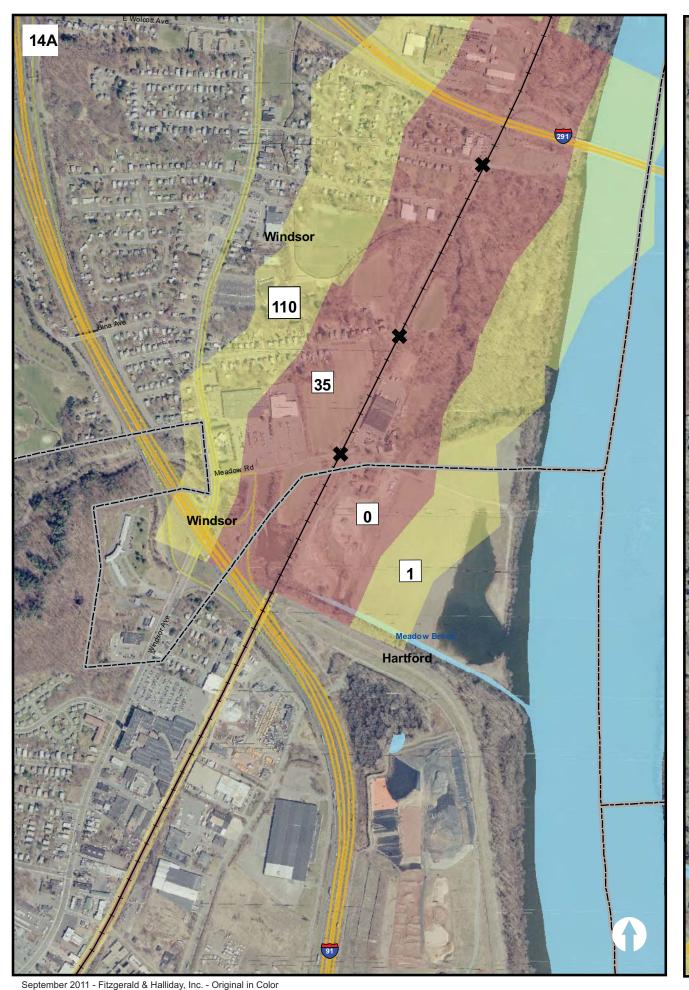
Note - Horn noise as well as wayside train noise contours are

Note - Refer to table for moderate and severe wayside noise receiver quantities

DRAFT GRAPHIC SEPTEMBER 1, 20110 250 500 750 1,000

depicted

East Hartford







Noise Contours and Impacted Receivers

- Amtrak Station
- Proposed Station Site
- * At Grade Crossing
- Moderate Noise Impact
- Severe Noise Impact
- Number of Receivers
 Impacted by Horn Noise
- Potential Noise Impact Area
- ---- Municipal Boundary

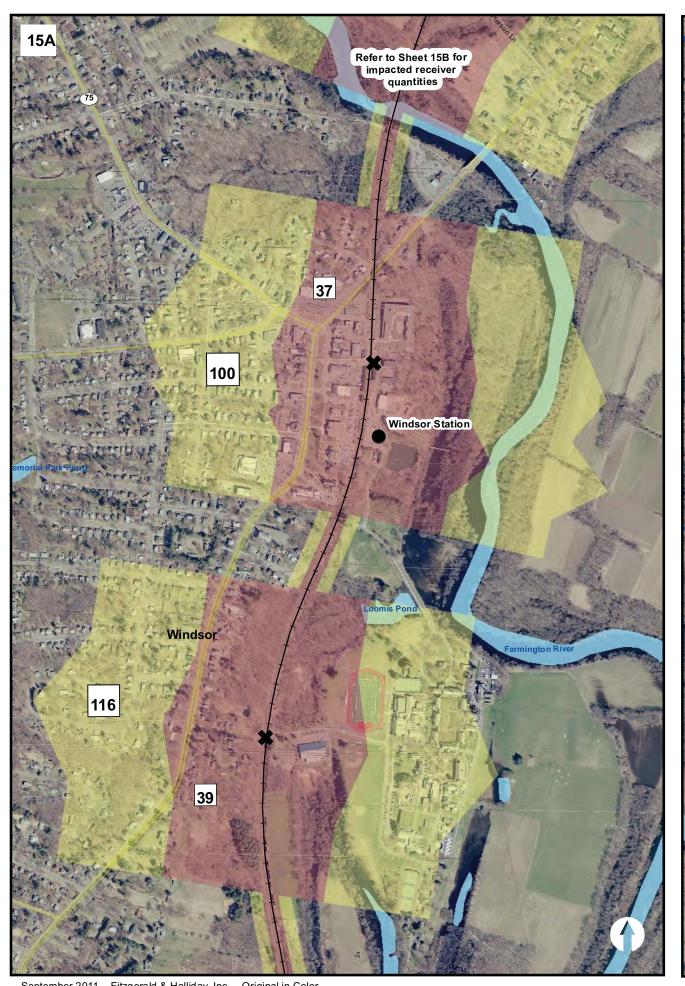
Note - Horn noise as well as wayside train noise contours are depicted

Note - Refer to table for moderate and severe wayside noise receiver quantities

DRAFT GRAPHIC SEPTEMBER 1, 2011











Noise Contours and Impacted Receivers

- Amtrak Station
- Proposed Station Site
- * At Grade Crossing
- Moderate Noise Impact
- Severe Noise Impact
- Number of Receivers
 Impacted by Horn Noise
- Notential Noise Impact Area
- ---- Municipal Boundary

Note – Horn noise as well as wayside train noise contours are depicted

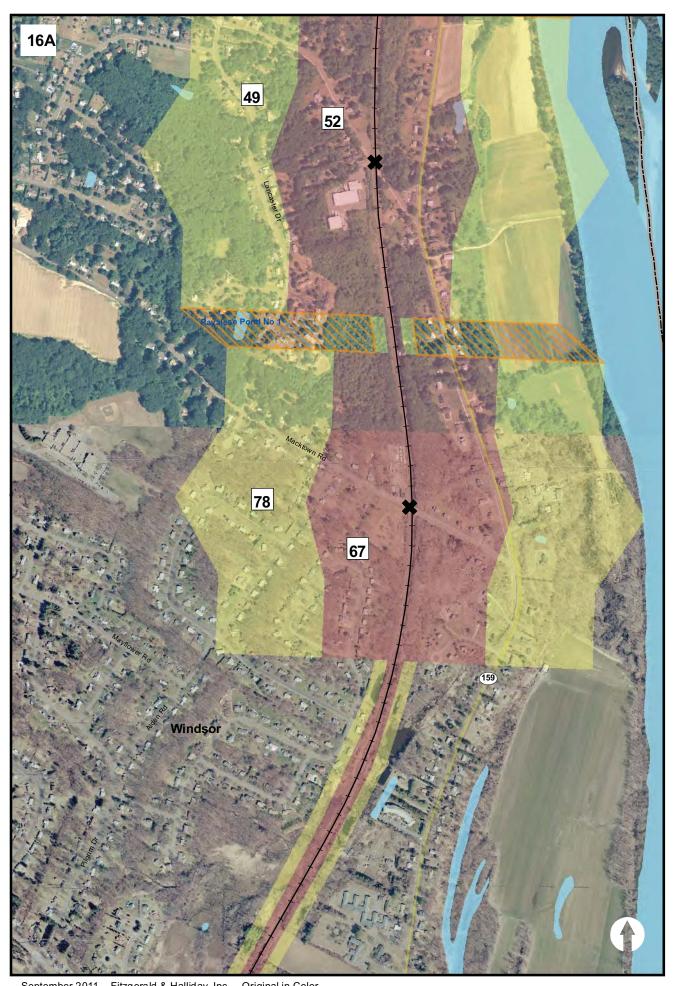
Note – Refer to table for moderate and severe wayside noise receiver quantities

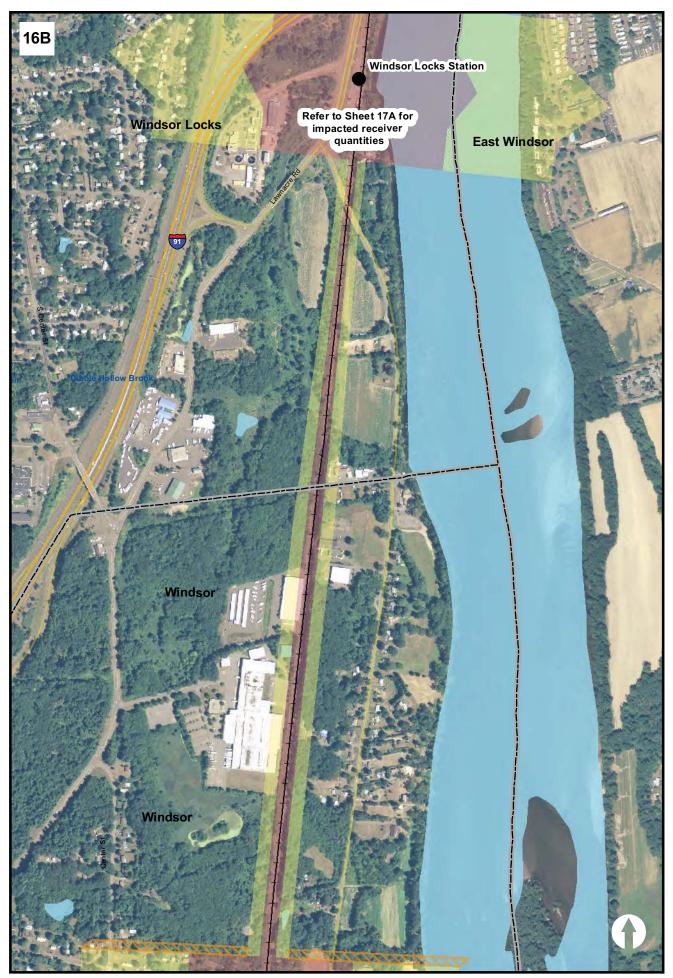
DRAFT GRAPHIC SEPTEMBER 1, 2011





September 2011 - Fitzgerald & Halliday, Inc. - Original in Color







Noise Contours and Impacted Receivers

- Amtrak Station
- Proposed Station Site
- * At Grade Crossing
- Moderate Noise Impact
- Severe Noise Impact
- Number of Receivers
 Impacted by Horn Noise
- Notential Noise Impact Area

---- Municipal Boundary

Note – Horn noise as well as wayside train noise contours are depicted

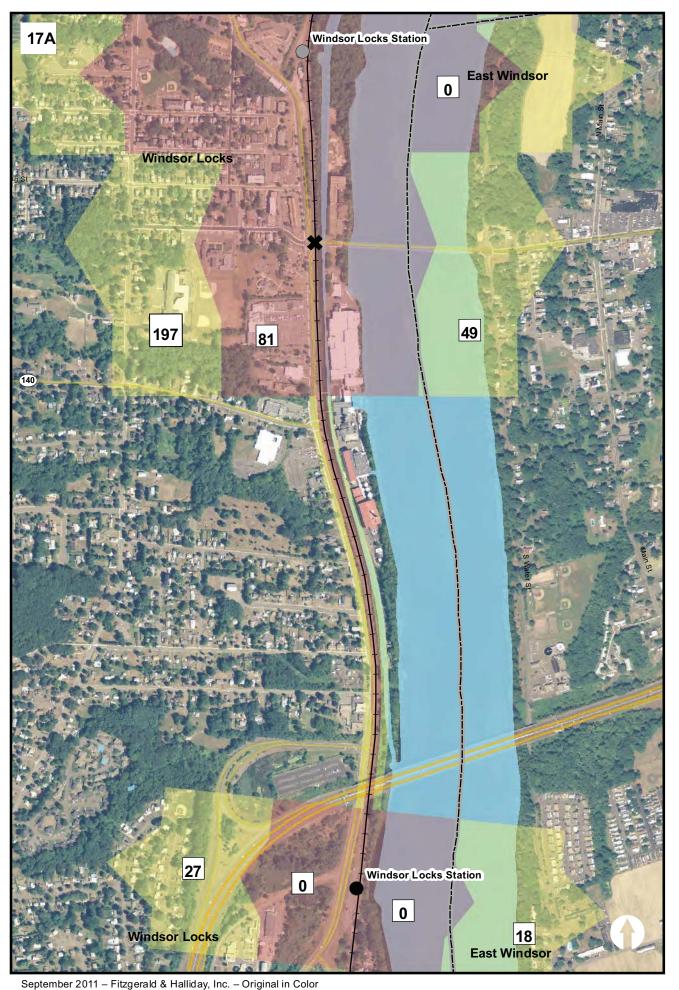
Note – Refer to table for moderate and severe wayside noise receiver quantities

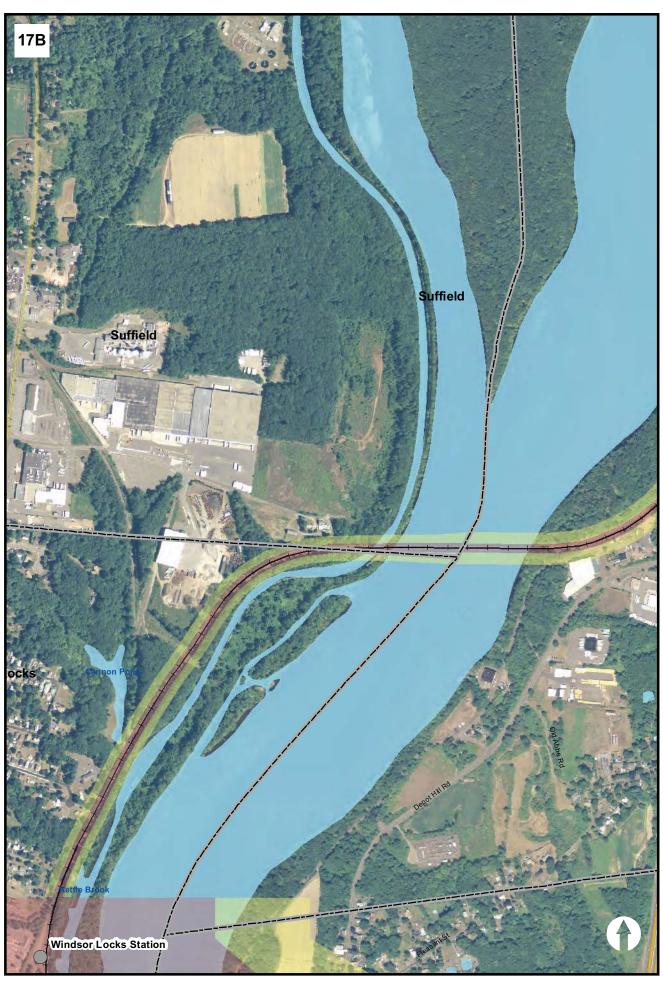
DRAFT GRAPHIC SEPTEMBER 1, 2011





September 2011 - Fitzgerald & Halliday, Inc. - Original in Color





New Haven - Hartford

Springfield Line State Project No. 170-2296

East Windsor

Suffield

Windsor L

Windsor

Noise Contours and Impacted Receivers

Proposed Station Site

Moderate Noise Impact

Amtrak Station

* At Grade Crossing

Severe Noise Impact

Note – Horn noise as well as wayside train noise contours are depicted

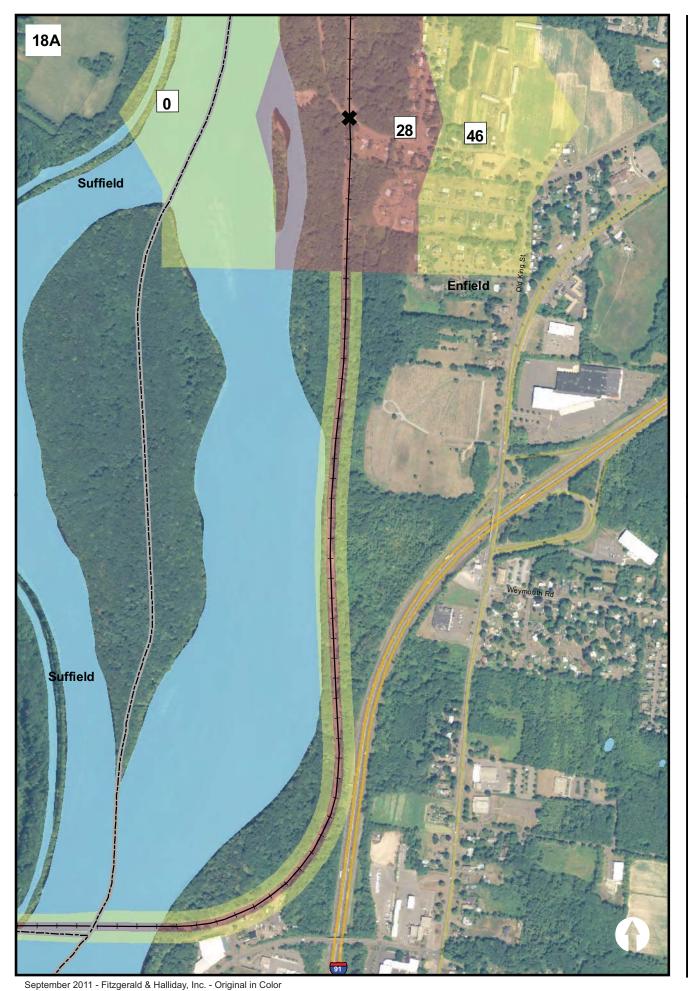
Note – Refer to table for moderate and severe wayside noise receiver quantities

DRAFT GRAPHIC SEPTEMBER 1, 2011

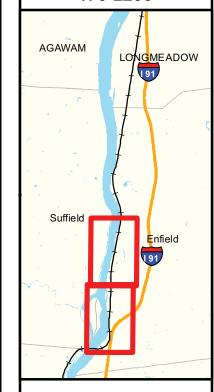
250 500 750 1,000

Number of Receivers
Impacted by Horn Noise

Notential Noise Impact Area







Noise Contours and Impacted Receivers

- Amtrak Station
- Proposed Station Site
- * At Grade Crossing
- Moderate Noise Impact
- Severe Noise Impact
- Number of Receivers
 Impacted by Horn Noise
- Noise Impact Area
- ---- Municipal Boundary

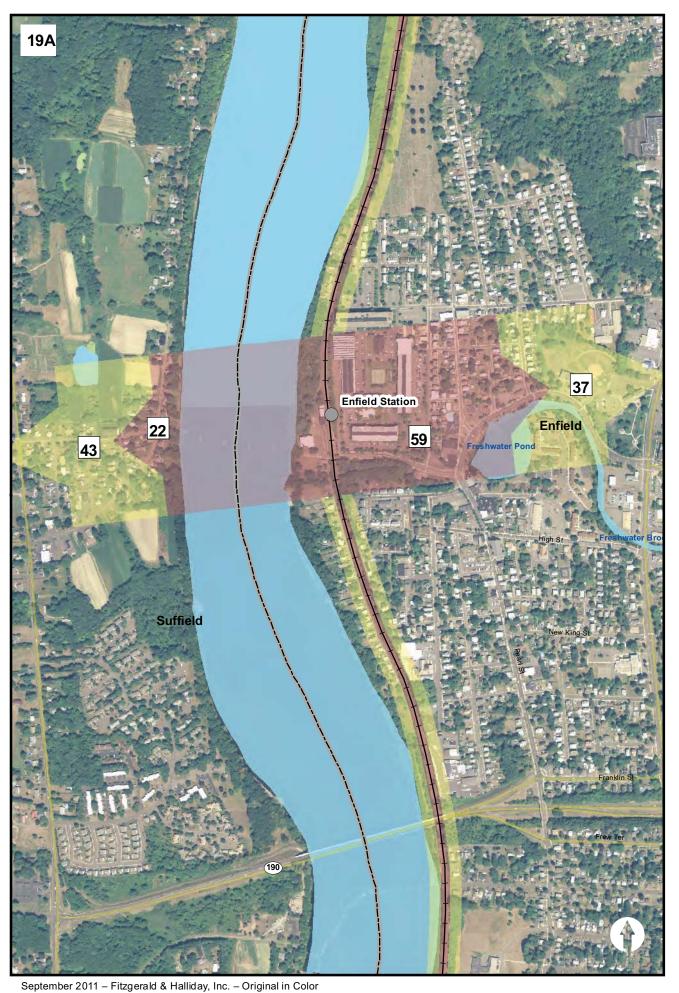
Note - Horn noise as well as wayside train noise contours are depicted

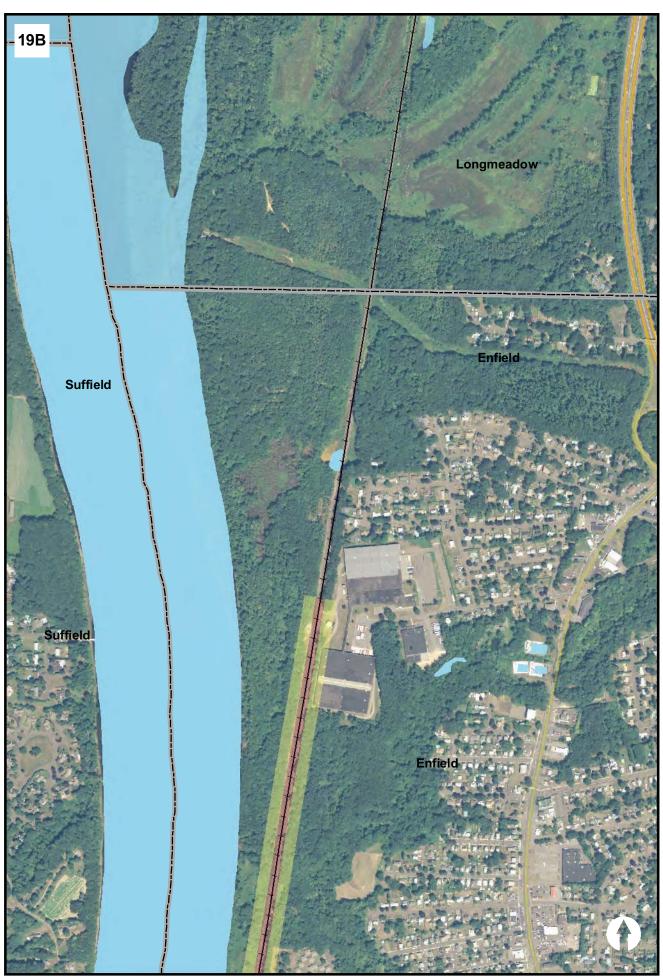
Note - Refer to table for moderate and severe wayside noise receiver quantities

DRAFT GRAPHIC **SEPTEMBER 1, 2011**









New Haven - Hartford

Springfield Line State Project No. 170-2296

Noise Contours and Impacted Receivers

Proposed Station Site

Moderate Noise Impact

Amtrak Station

* At Grade Crossing

Severe Noise Impact

Note – Horn noise as well as wayside train noise contours are depicted

Note – Refer to table for moderate and severe wayside noise receiver quantities

DRAFT GRAPHIC SEPTEMBER 1, 2011

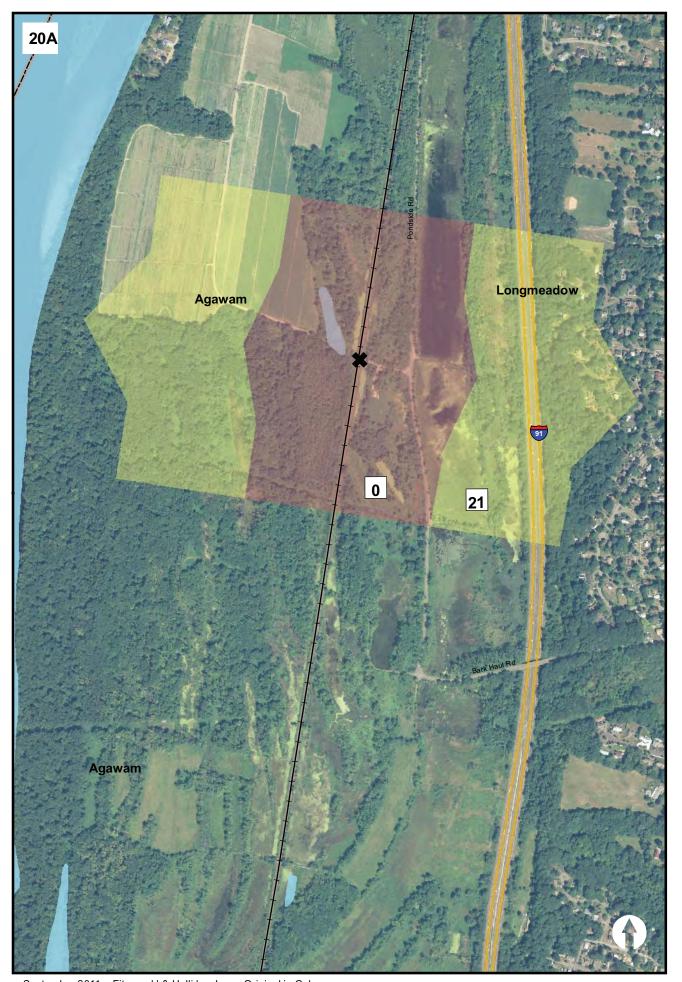
250 500 750 1,000

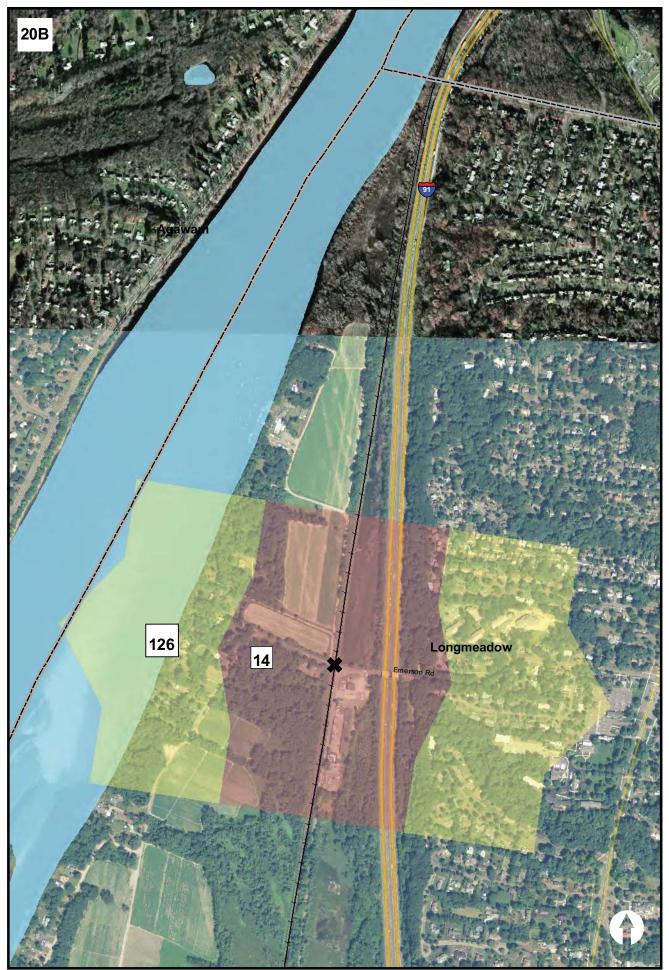
Number of Receivers
Impacted by Horn Noise

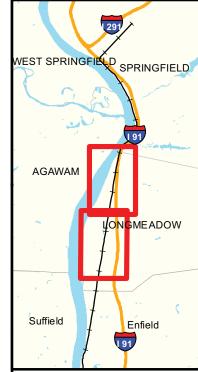
Noise Impact Area

LONGMEADOW

AGAWAM







Noise Contours and Impacted Receivers

- Amtrak Station
- Proposed Station Site
- * At Grade Crossing
- Moderate Noise Impact
- Severe Noise Impact
- Number of Receivers
 Impacted by Horn Noise
- Potential Noise Impact Area
- ---- Municipal Boundary

Note – Horn noise as well as wayside train noise contours are depicted

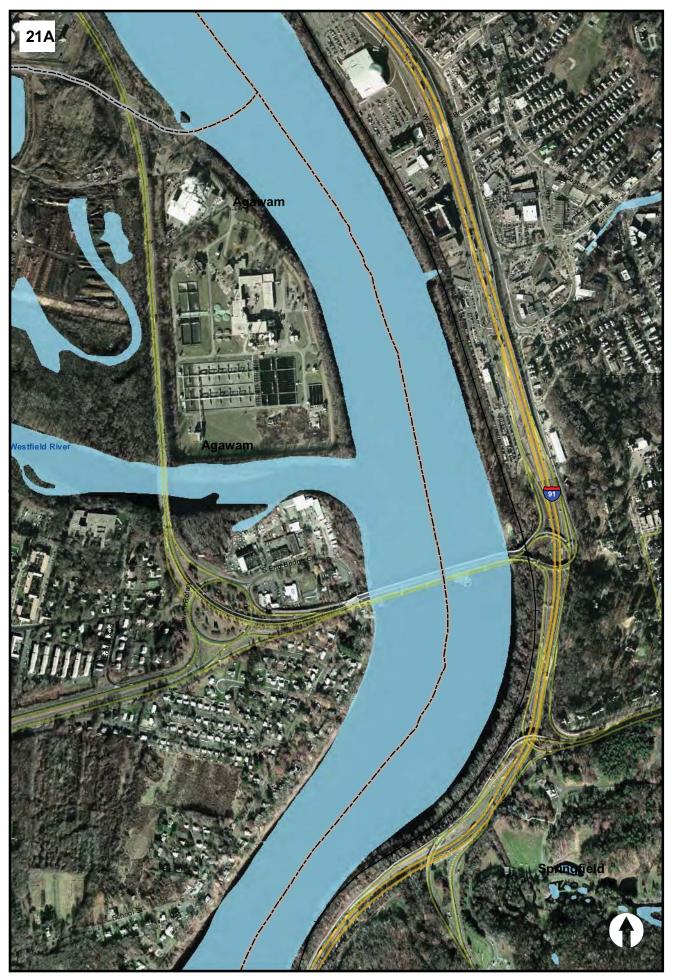
Note – Refer to table for moderate and severe wayside noise receiver quantities

DRAFT GRAPHIC SEPTEMBER 1, 2011





September 2011 - Fitzgerald & Halliday, Inc. - Original in Color







Noise Contours and Impacted Receivers

- Amtrak Station
- Proposed Station Site
- * At Grade Crossing
- Moderate Noise Impact
- Severe Noise Impact
- Number of Receivers
 Impacted by Horn Noise
- Potential Noise Impact Area
- ---- Municipal Boundary

Note – Horn noise as well as wayside train noise contours are depicted

Note – Refer to table for moderate and severe wayside noise receiver quantities

DRAFT GRAPHIC SEPTEMBER 1, 2011





September 2011 – Fitzgerald & Halliday, Inc. – Original in Color